Screening p-Hackers: Dissemination Noise as Bait¹

Federico Echenique² Kevin He³

June 11, 2021

¹This research was made possible through the support of the Linde Institute. Echenique also thanks the NSF's support through the grants SES-1558757 and CNS-1518941. We are grateful for comments from Marco Ottaviani and from seminar audiences at the University of Pennsylvania and Caltech.

²California Institute of Technology. Email: fede@hss.caltech.edu

³University of Pennsylvania. Email: hesichao@gmail.com

Abstract

We show that adding noise to data before making data public is effective at screening *p*-hacked findings: spurious explanations of the outcome variable produced by attempting multiple econometric specifications. Noise creates "baits" that attract *p*-hackers, who engage in data mining with no prior information about the true cause behind the outcome, inducing them to report verifiably wrong results. But, noise only minimally impacts honest researchers who use data to test an ex-ante hypothesis about the causal mechanism. We characterize the optimal level of dissemination noise and highlight the relevant tradeoffs in a simple theoretical model. Dissemination noise is a tool that statistical agencies (e.g., the US Census Bureau) currently to protect privacy, and we show this existing practice can be repurposed to improve research credibility.

Keywords: *p*-hacking, dissemination noise, screening.

1 Introduction

In the past 15 years, academics have become increasingly concerned with the harms of p-hacking: researchers' degrees of freedom that lead to spurious empirical findings. For observational studies common in economics and other social sciences, p-hacking can mean trying out many regression specifications on the data, without an ex-ante hypothesis, and then selectively reporting the results that appear statistically significant. Such p-hacked results can lead to misguided and harmful policies. Recent developments in data and technology have also made p-hacking easier: today's rich datasets often contain a large number of covariates that can be potentially correlated with a given outcome of interest, while powerful computers enable faster and easier specification-searching.

In this paper, we propose to use *dissemination noise* to address and mitigate the negative effects of p-hacking. Dissemination noise is purely statistical noise that is intentionally added to raw data before the dataset is made public. Statistical agencies, such as the US Census Bureau, already use dissemination noise to protect respondents' privacy. Our paper suggests that dissemination noise may be repurposed to screen out p-hackers. Noise can limit the ability of p-hackers to discover spurious, but statistically significant results, and thus "game" standards of evidence. The right amount of noise can serve as an impediment to p-hacking, while minimally impacting honest researchers who have an ex-ante hypothesis that they wish to test in the data.

1.1 *p*-Hacking

Spurious results in many areas of science have been ascribed to the ability of researchers to, consciously or not, vary procedures and models to achieve statistically significant results. The reproducibility crisis in Psychology has been blamed to a large extent on *p*-hacking.¹ For example, one representative study in Psychology (Open Science Collaboration, 2015) tried to replicate 100 papers, 97 of which reported statistically significant results. Only 36 of the results remained significant in the replication. As a response to *p*-hacking, one Psychology journal has taken the extraordinary step of banning the use of statistical inference altogether (Woolston, 2015). In a follow-up to the reproducibility crises in Psychology, Camerer et al. (2016) evaluate economic experiments. They too find a significant number of experiments that do not replicate.²

Most empirical work in economics and other social sciences are observational studies that use existing field data, and not experiments that produce new data. Observational studies lead to a different sort of challenge for research credibility. In the social sciences, *p*-hacking stems mostly from discretion in econometric specification, rather than in experimental design and data generation. In experimental work, a remedy for *p*-hacking is available in the form of pre-registration: researchers must describe their methods and procedures before data is

¹Simmons, Nelson, and Simonsohn (2011) is the classic study that started off the reproducibility crisis in psychology. See also the follow-up Simonsohn, Nelson, and Simmons (2014), which coins the term p-hacking. An earlier influential paper Ioannidis (2005) touches upon some of the same issues, with a focus on the medical literature and using the term "data dredging."

²See also Camerer et al. (2018) and Altmejd et al. (2019). Imai, Zemlianova, Kotecha, and Camerer (2017) find evidence against *p*-hacking in experimental economics.

collected. Pre-registration limits researchers' degrees of freedom to generate a positive result. But pre-registration is problematic for observational studies because of an obvious credibility problem, as the data in question have already been made publicly accessible by statistical agencies (e.g. the US Census Bureau or the Bureau of Labor Statistics). Even if an economist pre-registers a methodological procedure that is to be applied to existing data, one cannot rule out that they tried other procedures on the same data before formulating the proposal.³

Our paper focuses on researchers who use an existing dataset. The dataset contains an outcome variable that can be potentially explained, in some statistical sense, using a large set of possible explanatory variables: what we call a "wide" dataset. In a wide dataset, the number of econometric specifications is large relative to the number of observations. This allows p-hackers to find, and pass as legitimate, statistical models that are spurious in reality. In Section 2 we present a simple numerical example.

1.2 Dissemination Noise

Dissemination noise is currently used by major statistical agencies to preserve privacy. The US Census Bureau, for instance, will only disseminate a noisy version of the data from the 2020 Census. They use the notion of *differential privacy*, an algorithm proposed and promoted in computer science to protect the privacy of individual census records while preserving the value of aggregate statistics.⁴ The 2020 Census is not the first data product that the Bureau has released with noise. Previously, the Bureau also released a geographic tool called "On the map" whose underlying data was infused with noise, following the differential privacy paradigm. Even earlier technologies for preserving respondent confidentiality like swapping data and imputing data can also be interpreted as noisy data releases. The contribution of our paper is to propose a new use for dissemination noise.

1.3 Setup and Key Results

In our proposal, dissemination noise introduces spurious correlations that can be proven to be spurious. These acts like *baits* for *p*-hackers. The idea is simple: adding noise to the data creates potential spurious correlations that can be checked against the non-noisy version of the data. Of course, this comes at a cost. It makes the data less useful for honest researchers who wish to use the data to test a specific ex-ante hypothesis.

We explore this tradeoff in a simple model with two types of researchers: a *hacker* and a *maven*. The researchers analyze a noisy dataset released by a statistical agency, and propose a causal explanation for a given outcome variable. Researchers' payoffs depend on whether their model is implemented by a policymaker who validates their finding on the raw, noiseless, data according to an exogenous statistical standard.

The hacker and the maven are distinguished by domain expertise: the maven's expertise narrows down the candidate explanations for the outcome variable, while the hacker has no

³Pre-registration in Economics remains very rare, even for field experiments that generate their own data (Abrams, Libgober, and List, 2021).

⁴See https://www.census.gov/about/policies/privacy/statistical_safeguards.html and https://www2.census.gov/about/policies/2019-11-paper-differential-privacy.pdf

prior information about the causal mechanism. All researchers act strategically to maximize their expected payoffs, but their optimal behavior differ.

The key intuition for why dissemination noise can help screen out *p*-hackers is that a small amount of noise hurts hackers more than mavens (Lemma 2). Mavens entertain only a small number of hypotheses, so a small amount of noise does not interfere too much with their chances of detecting the truth. Hackers, by contrast, rationally try out a very large number of model specifications because they have no private information about the true cause behind the outcome variable. The hackers' data mining amplifies the effect of even a small amount of noise, making them more likely to fall for a bait and get screened out. So, a strictly positive amount of noise is optimal. Moreover, we derive comparative statics on how the optimal level of noise varies with the fraction of hackers and with the size of the dataset.

One caveat is that it may not be credible to test researchers' findings on a raw dataset that is kept secret. For the sake of transparency, the statistical agency may be required to publish the dataset that is used to validate the reported causal covariate and make policy decisions. This raises the question of whether we can keep screening out p-hackers if the same raw dataset must be reused to answer different research questions over time. To address this problem, we study a dynamic model with periodic noisy releases of an original dataset (see Section 4). In our dynamic model, a finding submitted for validation on February of 2021 is tested against the March 2021 release of noisy data. We show that it remains optimal to release data with a strictly positive amount of noise, but over time the hackers' access to all past data releases diminishes the effectiveness of noise. We show that eventually it is optimal to give up on noise, and return to a world in which p-hacking power is unchecked.

1.4 Alternative Solutions to *p*-Hacking

As already mentioned, the most common proposal to remedy *p*-hacking is pre-registration. This requires researchers to detail the analysis that they plan to carry out, before actually starting to analyze the data. One promising policy for journal publications is so-called "registered reports," whereby a paper is evaluated for publication based on the question it seeks to answer, and the methods it plans to use, before any results are obtained.⁵ Pre-registration is a very good idea in many scientific areas, but it is of limited use for observational studies, which are ubiquitous in the social sciences. Not only does it preclude useful exploratory work, it is also impossible to audit or enforce because publicly available data can be privately accessed by a researcher before pre-registration.

A second solution is to change statistical conventions to make *p*-hacking more difficult. An extreme example is banning the use of statistical inference altogether (Woolston, 2015), arguably a case of throwing out the baby with the bath water. A less drastic proposal is contained in the collective manuscript Benjamin et al. (2018), which proposes to redefine the *p*-value threshold for statistical significance by an order of magnitude — from 5% to 0.5%. Of course this makes *p*-hacking harder, but a *p*-hacker armed with a sufficiently "wide" dataset and cheap enough computation power can discover spurious correlations that satisfy any significance threshold. We address this idea within our model (see Proposition 3 in

⁵Registered reports are used, for example, by Nature Human Behaviour.

Section 3.3) and argue that our proposed use of dissemination noise is largely complementary to requiring more demanding statistical significance.

An idea related to our proposal is simply to reserve data for out-of-sample testing. In fact, our static model can be understood as reserving all of the original raw data for outof-sample testing, while the noisy data is released publicly. This approach differs from the usual out-of-sample testing procedure, where the raw data is partitioned in two portions. One portion is released publicly, and the rest is a "hold-out" dataset reserved for out-ofsample testing. It is worth emphasizing that our version of out-of-sample testing is based on repurposing the current practice of adding dissemination noise.

Indeed, we are motivated by the form of the dissemination noise currently in use by statistical agencies like the US Census Bureau, which more closely resembles perturbing each data entry rather than withholding some rows of the dataset altogether. For instance, the Bureau publishes the annual Statistics of U.S. Businesses that contains payroll and employee data on small American businesses. Statisticians at the Bureau point out that separately adding noise to each business establishment's survey response provides "an alternative to cell suppression that would allow us to publish more data and to fulfill more requests for special tabulations" (Evans, Zayatz, and Slanta, 1998). The dataset has been released with this form of dissemination noise since 2007 (US Census Bureau, 2021b). More recently, the Bureau has finalized the parameters of the noise infusion system for the 2020 Census redistricting data in June 2021 (US Census Bureau, 2021a). The noise will be added through the new differentially private TopDown Algorithm that replaces the previous methods of data suppression and data swapping (Hawes and Rodriguez, 2021).

The usual approach of reserving a hold-out dataset has some limitations. The first is that partitioning the data by observations makes more sense for datasets that consist of records that are meant to be independent realizations of some statistical model. If the observations represent individuals on a social network where neighbors influence each other, or time-series observation of some economic indicators, then it is not obvious how the data could be partitioned. More generally, it may be hard to find any reasonable way to partition the data before knowing how various researchers intend to use the data. We show in Section 5.1 that dissemination noise can continue to work even with non-i.i.d. observations. A second problem concerns the use of holdout data to test multiple empirical results. Should the holdout be made public after each tests? This would require a large holdout data, so as to test each result on a portion of the data that was not used in estimation. Such dynamic considerations also arise with our proposal in Section 4.

The out-of-sample approach is the focus of Dwork et al. (2015), who propose to give researchers free access to a portion of the data while only allowing them limited access to the portion of the data reserved for validation – the holdout data. By using tools from differential privacy, these authors ensure that the holdout can be re-used through controlling how much information about the hold-out dataset is leaked in each query. These ideas have a connection to our work because differential privacy rests on adding noise to the data, but the mechanisms analyzed in their paper are very different from ours. There is no role in their proposal for the bait that we plant for *p*-hackers. We consider a world with two kinds of researchers and the dissemination noise here serves a screening role and aims to separate the two types who act strategically to maximize their expected payoffs.

1.5 Related Literature

There is an extensive literature outside of Economics documenting the prevalence and effects of p-hacking. We are not going to review this literature here.⁶ In Economics, a series of papers seeks to understand the incentives and tradeoffs behind p-hacking. Henry (2009); Felgenhauer and Schulte (2014); Felgenhauer and Loerke (2017); Di Tillio, Ottaviani, and Sørensen (2021); Henry and Ottaviani (2019) all study different games between a researcher (an agent) and a receiver (a principal). The agent has access to some p-hacking technology, which can amount to reporting a subset of results (only the positive results), or to stop sampling when they are ahead. These papers seek to better understand the interaction between p-hacking agents and their principals, and study how such interactions are affected by variations in the hacking technology. In all of these papers, the agent faces some cost from hacking. We instead consider hackers who incur zero cost from p-hacking, motivated by our focus on researchers who data mine an existing dataset (which is essentially free with powerful computers) instead of researchers who acquire new data at a cost. The equilibria in the papers in this literature would be uninteresting with free hacking. Our focus is instead on a specific intervention, dissemination noise, that can help screen out even very powerful *p*-hackers who face no hacking costs.

Di Tillio, Ottaviani, and Sørensen (2017) also studies a game between a *p*-hacker and a principal, but gives the agent some private information and the ability to select an area to do research in. This is a mechanism for hacking that is outside of the scope of our paper.

2 Motivating Example

As motivation for our model, we discuss an environment prone to p-hacking, explain how p-hackers lead to the implementation of socially harmful policies, and illustrate how dissemination noise can help screen out p-hackers and improve social welfare.

Imagine that a society is trying to learn the causal model generating some outcome variable Y in order to implement an appropriate policy intervention. For instance, Y might be a measure of education attainment. Identifying the true socioeconomic causes of Y allows the government to implement a targeted policy that increases its citizens' education level. But, implement a misguided policy based on a wrong causal model of education attainment will only waste resources without bringing about the desired social change.

There are 20 covariates X^1, \ldots, X^{20} , with each $X^i \sim \mathcal{N}(0, 1)$, where $\mathcal{N}(\mu, \sigma^2)$ is the normal distribution with mean μ and variance σ^2 . It is known that Y is generated from a linear model $Y = X^{i_1^*} + X^{i_2^*} + X^{i_3^*} + \epsilon$ where $1 \leq i_1^* < i_2^* < i_3^* \leq 20$ are three of the covariates, and $\epsilon \sim \mathcal{N}(0, 4)$ is an error term. Without loss, say the causal covariates are $(i_1^*, i_2^*, i_3^*) = (1, 2, 3)$. A dataset is available to help find the causal model. This dataset consists of 20 independent observations of the outcome variable and the covariates from their joint distribution.

A researcher (the "agent") analyzes the data and proposes a model $(\hat{i}_1, \hat{i}_2, \hat{i}_3)$ for Y. Then,

⁶For a casual read, see the Wired article "We are all *p*-hacking now" in the November 26 (2019) issue. For (literally!) an illustration, see xkcd # 882 (https://xkcd.com/882/).

a policymaker⁷ runs a test on the proposed model and implements a policy targeting the covariates $(\hat{i}_1, \hat{i}_2, \hat{i}_3)$ if the model passes the test. The policymaker is a stand-in for statistical conventions, such as a *p*-value of 0.05, or some other standard of evidence required for policy intervention. For this example, suppose $(\hat{i}_1, \hat{i}_2, \hat{i}_3)$ passes the test when the linear regression's R^2 exceeds a critical value, otherwise a null action (e.g., no intervention) is taken. The critical value is the 95-percentile R^2 when a triplet of covariates is chosen uniformly at random from all possible ones.

The trouble is that the agent's incentives are not necessarily aligned with discovering the three causal covariates. With some probability, he is an unscrupulous *p*-hacker who has no expertise about the causes of Y, but derives utility when the policymaker implements a policy based on his model proposal, even if the policy is misguided. The dataset is *wide* in the sense that there is a large number of possible models for the number of observations. Indeed, there are $\binom{20}{3} = 1140$ linear models of the form $Y = X^{i_1} + X^{i_2} + X^{i_3} + \epsilon$ for different choices of the three covariates i_1, i_2, i_3 . The abundance of potential models implies enormous scope for data mining, and the *p*-hacker has more than 70% chance of finding a regression that, although different from the true specification, nevertheless passes the policymaker's seemingly stringent test.

With complementary probability, the agent is a maven whose expertise in the subject lets him narrow down the causal model of Y to a few candidates before seeing the data. Suppose the maven knows the causal model is either the true $Y = X^1 + X^2 + X^3 + \epsilon$, or the incorrect model $Y = X^4 + X^5 + X^6 + \epsilon$. The maven runs two regressions using the dataset, and proposes either (1, 2, 3) or (4, 5, 6) to the policymaker, depending on which regression has a higher R^2 .

The policymaker cannot distinguish between the two types of agents. Suppose that social welfare is 1 if the correct model (1, 2, 3) passes the test and the correct policy is implemented, -1 if any other model passes the test and the policymaker implements a misguided policy, and 0 if the proposal is rejected (and the status quo prevails, or some fixed alternative action is taken). If the agent is a hacker, the expected social welfare is -0.702. This reflects the harms of *p*-hacking on policy-making: the hacker mines the data and discovers a statistical relationship that passes some conventional standard of evidence, but the finding is likely to be a false discovery given the hacker's lack of expertise in the true causes of the outcome of interest. Implementing a misguided policy based on this "discovery" harms society. On the other hand, when the agent is a maven, the expected social welfare is 0.562. The maven proposes the correct policy most of the time by combining his domain knowledge with data, but he could also propose the wrong model (4, 5, 6) for some misleading realizations of the data.

Hackers are harmful even when they are a minority. Their presence can greatly reduce the potential social gains from using the dataset to target an appropriate policy intervention. When most of the agents are hackers, society would be better off if the policymaker ignores all research and never implements any policy based on them.

In the world of our example, where policies are implemented based on an exogenous

⁷We can alternatively phrase the whole exercise using the language of researchers submitting their findings for publication, in which the policymaker is a journal editor who upholds statistical conventions, but throughout the paper we instead adopt the policy-making story.

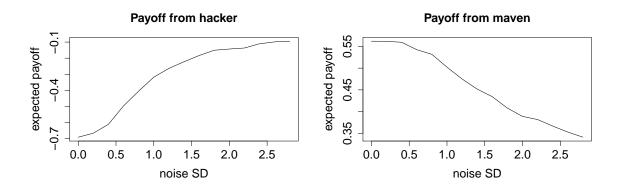


Figure 1: Social welfare conditional on the agent being a hacker or a maven, as a function of the amount of dissemination noise.

statistical threshold and p-hackers can exhaustively search through all models, how can we mitigate the harms of misguided policies based on p-hacked results and increase social welfare from research? One solution is to only release a noisy version of the data to the agent. Consider the problem of a data steward (the "principal"), who controls access to the dataset. Think of the principal as the US Census Bureau or 23andMe, an organization that can decide how to release the data to researchers but cannot affect the institutional norms that determine the policy-making procedure. The principal disseminates a noisy version of the data to the agent by adding an independent noise term with the distribution $\mathcal{N}(0, \sigma_{noise}^2)$ to every realization of each covariate in the dataset. The agent, who may be a hacker or a maven, performs his estimation procedure as described before, and proposes a model $(\hat{i}_1, \hat{i}_2, \hat{i}_3)$. Finally, the principal gives the original dataset without the extra noise to the policymaker, so the R^2 test on the regression $Y = X^{\hat{i}_1} + X^{\hat{i}_2} + X^{\hat{i}_3} + \epsilon$ is conducted on the untainted data. The principal's problem is to maximize expected social welfare, taking the policymaker's test as exogenously given and optimizing over the amount of dissemination noise σ_{noise}^2 .

Figure 1 depicts expected social welfare conditional on the agent's type, as a function of the amount of dissemination noise that the principal adds to the covariates before releasing the dataset. The expected social harm from a hacker agent is mitigated when there is more noise. The idea is that when a hacker analyzes a noisy dataset, the model (i_1, i_2, i_3) with the highest regression R^2 in the noisy data is often a *bait* with poor R^2 performance in the true dataset. The covariates i_1, i_2, i_3 look correlated with the outcome Y only because they were hit with just the right noise realizations, but a hacker who falls for these baits and proposes the model (i_1, i_2, i_3) will get screened out by the policymaker's test, which is conducted in the original data.

As is intuitive, a maven agent is hurt by noise. The expected payoff from the maven falls with more dissemination noise. The maven needs to use the data to compare the two policy candidates (1, 2, 3) and (4, 5, 6), and noisier data makes it harder to identify the true causal model.

Suppose 20% of the agents are hackers and 80% are mavens. Figure 2 shows the expected social welfare as a function of the amount of dissemination noise. The optimal dissemination

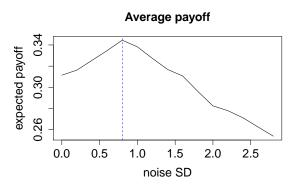


Figure 2: Expected social welfare as a function of the standard deviation of dissemination noise, when 20% of the agents are hackers and 80% are mavens.

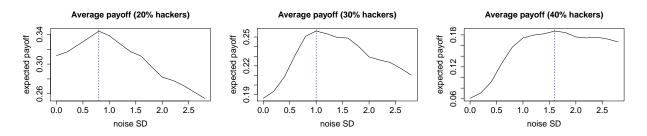


Figure 3: Comparative statics of the optimal amount of dissemination noise with respect to the fraction of hackers.

noise trades off screening out hackers using the baits created by noise, versus preserving data quality for mavens to identify the correct model.

The optimal amount of dissemination noise is strictly positive because a small amount of noise hurts hackers more than mavens. The intuition is that it is likely that noise creates some baits in the disseminated dataset, but it is unlikely that the model (4, 5, 6) happens to contain one of the baits. The maven, who only considers the two candidate models (1, 2, 3)and (4, 5, 6), is much less likely to fall for a bait than the hacker who exhaustively search through all possible models. The hackers fall for the baits and get screened out precisely because they engage in extensive data mining. As we shall see, the idea that small amounts of noise differentially impacts hackers and mavens is a general feature of dissemination noise. It implies that a strictly positive amount of noise is optimal under the assumptions of our theoretical model.

Finally, Figure 3 illustrates the comparative statics of how the optimal level of dissemination noise varies with changes in the environment. When the fraction of hackers increases, more noise is optimal.

3 Optimal Dissemination Noise in a Static Environment

3.1 The Model

We propose a model that captures the essence of our motivating example in Section 2 while remaining theoretically tractable. Our model features a principal with a dataset to disseminate, and an agent that will analyze the disseminated dataset. The agent can be a maven (with probability 1-h) or a hacker (with probability h). The dataset contains N realizations of an outcome variable Y and a set A of covariates $(X^a)_{a \in A}$. For tractability, we suppose that all of the variables are binary. So Y and X^a for each $a \in A$ take values 0 or 1. We make the following assumptions.

- The dataset is "wide," meaning that there is a very large set of possible causal models of Y relative to the number of observations N. Specifically, we suppose that A = [0, 1], so there is a continuum of covariates (this assumption is discussed in Section 5.3). In Section 2 we started out from 20 observations and variables, but by considering all possible specifications we obtain a wide dataset with $\binom{20}{3}$ possible models.
- There is one covariate a^* , the *true cause*, that is perfectly correlated with Y. In Section 2 there was a true specification for the regression with an error term. Here, for tractability, the true specification is simply $Y = X^{a^*}$.
- There is one false specification, a red herring. The red herring represents a theoretically plausible mechanism for the outcome Y that can only be disproved with data. In our example, this was the erroneous specification $Y = X^4 + X^5 + X^6 + \epsilon$. Here we suppose that the red herring is a covariate $a^r \in A$ with $Y = 1 X^{a^r}$. So, for the baseline model we analyze the easiest case where even a small amount of data can rule out the red herring, as it is perfectly negatively correlated with the outcome. We relax the assumption of perfect negative correlation in Section 5.2.
- The true cause a^* and red herring a^r are drawn independently from the uniform distribution on A. The maven knows that the true specification is either $Y = X^{a^*}$ or $Y = X^{a^r}$, and assigns them equal probabilities, but the hacker is ignorant about the realizations of a^* and a^r . The idea is that the maven uses domain expertise (e.g., theory about the outcome Y) to narrow down the true cause to the set $\{a^*, a^r\}$. The hacker, in contrast, is completely uninformed about the mechanism causing Y.
- The true cause a^* and red herring a^r are held fixed for all observations. Covariates X^a where $a \in A \setminus \{a^*, a^r\}$ are independent Bernoulli(1/2) variables that are also independent of Y. So once a^* and a^r are drawn, we have fixed a joint distribution between Y and the covariates $(X^a)_{a \in A}$, and the principal's dataset consists of draws from this joint distribution. In the motivating example from before, not all models are independent as two different models may share some covariates, but the independence assumption holds for most pairs of specifications.

We now describe the timing of the model. First, nature draws a^* and a^r . The principal then obtains the *raw dataset*: a realization

$$(Y_n, (X_n^a)_{a \in A})$$
 for $1 \le n \le N$

of $N \ge 2$ i.i.d draws from the joint distribution of Y and the covariates described before (the i.i.d. assumption is relaxed in Section 5.1).

The principal releases a noisy dataset $\mathcal{D}(q)$ by perturbing the raw data. Specifically, she chooses a number $q \in [0, 1/2]$ and every binary realization of each covariate is flipped independently with probability q. So the noisy dataset $\mathcal{D}(q)$ is $(Y_n, (\hat{X}_n^a)_{a \in A})$, where $\hat{X}_n^a = X_n^a$ with probability 1 - q, and $\hat{X}_n^a = 1 - X_n^a$ with probability q. Recall that in the motivating example of Section 2 the principal added Gaussian noise to each covariate. With binary variables it is natural for the noise to instead take the form of random flipping. We call the number q the *level of noise* used by the principal in her data release; q is common knowledge.

After the data $\mathcal{D}(q)$ has been released, the agent conducts her analysis and proposes a policy $a \in A$. Think of the agent as proposing a cause for Y, which is then used in a decision about policy. The agent may be a maven, who has private information that narrows down the true cause to the set $\{a^*, a^r\}$ with both candidates equally likely, or a hacker who only knows that the true cause is drawn uniformly at random from A.

Finally, the agent's proposal is evaluated on the raw dataset using a test exogenously set by the policymaker, the third agent in our setup. We say that a passes if the covariate X^a equals the outcome Y in all N observations, that is $Y_n = X_n^a$ for all $1 \le n \le N$, and that it fails otherwise. The policymaker will adopt a policy proposal if and only if it passes the test on the raw data. Note that passing the test is a necessary but insufficient condition for a to be the true cause of Y. So it is possible that a passing proposal still leads to a misguided policy targeting some wrong covariate $a \ne a^*$.

The agent and the principal act to maximize their own expected payoffs. The agent's payoffs reflect both a desire for reporting the true cause and a desire for policy impact. If the agent proposes a when the true cause is a^* , then his payoff is

$$w \cdot \mathbf{1}_{\{a=a^*\}} + (1-w) \cdot \mathbf{1}_{\{Y_n=X_n^a:1 \le n \le N\}}.$$

Here, we interpret $\mathbf{1}_{\{a=a^*\}}$ as the effect of proposing a on the agent's long-run reputation when the true cause a^* of the outcome Y eventually becomes known some years into the future. The other component $\mathbf{1}_{\{Y_n=X_n^a:1\leq n\leq N\}}$ models the agent's gain from proposing a policy that passes and is implemented by the policymaker. The relative weight $w \in [0, 1]$ on these two components may differ for the two agent types. For our results to go through, we can have any $0 \leq w \leq 1$ for the hacker, but we need to assume w > 2/3 for the maven — that is, mavens care more about reporting the true cause than making a proposal that passes the test and gets implemented as policy.

The principal obtains a payoff of 1 if a true cause passes, a payoff of -1 if any other $a \neq a^*$ passes, and a payoff of 0 if the agent's proposal is rejected. The principal wants to maximize the positive policy impact of the research done on her data. A policy targeting the true cause is helpful and a misguided policy targeting any other covariate is harmful, relative to the default option of rejecting the proposal and implementing no interventions.

We make four remarks about the model.

First, this model features very powerful p-hackers. Although they are totally ignorant about the true cause, they have a continuum of covariates to search over and incur no cost from data mining. This represents today's "wide" datasets and fast computers that enable ever easier p-hacking. (The case with finitely many covariates is discussed in Section 5.3.) Second, the principal has limited power to influence the policy-making procedure. The principal cannot elicit the agent's domain expertise, write a contract to punish an agent in the future when it becomes known that his proposal led to a misguided policy, or change the legislating norms as to affect how proposals get tested and turned into policies. The principal's problem reduces to using her only available lever, the quality of the disseminated data, to maximize social welfare.

Third, the dataset in our model contains just one outcome variable, but in reality a typical dataset (e.g., the US Census data) contains many outcome variables and can be used to address many different questions. We can extend our model to allow for a countably infinite number of outcome variables Y^1, Y^2, \ldots , with each outcome associated with an independently drawn true cause and red herring. After the principal releases a noisy version of the data, one random outcome becomes research relevant and the agent proposes a model for this specific outcome. Our analysis, including the characterization of the optimal level of noise, remains unchanged in this world where the research question is not known at the time when the principal publishes the data. The crucial aspect of the dataset is that it is wide, which is captured by having an countable number of outcomes but an uncountable number of covariates a. The more realistic setting where data is released before a relevant question emerges provides a foundation for the principal not being able to screen the agent types by eliciting their private information about the true cause without giving them any data: the maven's expertise can only help him narrow down the true cause once the research question becomes clear.

Finally, the model presumes that there exists a correct explanation for the variable of interest in the dataset. In Section 5.4 we relax this assumption.

3.2 Optimal Level of Noise

To find the optimal level of noise, we first derive the behavior of the hacker and the maven from their payoffs given a noise level q.

Lemma 1. For any $q \in [0, 1/2]$, it is optimal for the hacker to propose any $a \in A$ that satisfies $\hat{X}_n^a = Y_n$ for every $1 \leq n \leq N$, and it is optimal for the maven to propose either a^* or a^r depending on which maximizes the number of observations n for which $\hat{X}_n^a = Y_n$ (and randomize uniformly if there is a tie). Under any optimal behavior of the agents, the hacker's proposal is equal to the true cause with probability 0, while the maven's proposal is equal to the true cause the policymaker's test.

If the principal releases data without noise, then a maven will be able to discover the true cause, but a hacker will also find an almost surely misguided policy based on a covariate that is perfectly correlated with Y in the raw data. The payoff to the principal from releasing the data without noise is therefore 1 - 2h. More generally, when the agents follow the optimal behavior described in Lemma 1, the principal's expected utility from choosing noise level q is

$$-hV_{\text{hacker}}(q) + (1-h)V_{\text{maven}}(q),$$

where $V_i(q)$ is the probability that agent type *i*'s recommendation passes the policymaker's test in the raw data, when the data was released with noise level q.

Our next observation represents the key idea in the paper: A small amount of noise does not harm the maven's chances to find a passing policy, but it creates *baits* for the hacker that hinders their ability to find a passing policy.

Lemma 2. If $V_i(q)$ is the probability that agent type i's recommendation passes the policy maker's test in the raw data, then $V'_{maven}(q) = -\binom{2N-1}{N}Nq^{N-1}(1-q)^{N-1}$ and $V'_{hacker}(q) = -N(1-q)^{N-1}$. In particular, $V'_{maven}(0) = 0$ while $V'_{hacker}(0) = -N$.

The intuition is that a small amount of noise does not prevent the agent from finding a passing policy if the agent has a small set of candidate covariates in mind before seeing the data. But if the agent has a very large set of candidate covariates, then there is a good chance that the noise turns several covariates out of this large set into baits — covariates asuch that $\hat{X}_n^a = Y_n$ in every observation in the noisy dataset, but $X_n^a \neq Y_n$ for at least one observation in the raw data. For example if N = 100 and q = 0.01, the probability that a covariate that perfectly correlates with Y in the noisy dataset is a bait is 63.4%. But the probability that one of the maven's two covariates $(a^* \text{ or } a^r)$ is a bait, given it is equal to Y in every observation in the noisy dataset, is close to 0%.

We can show the principal's overall objective $-hV_{\text{hacker}}(q) + (1-h)V_{\text{maven}}(q)$ is strictly concave and therefore the first-order condition characterizes the optimal q, provided the solution is interior:

Proposition 1. If $\frac{h}{1-h} \leq {\binom{2N-1}{N}(1/2)^{N-1}}$ then the optimal noise level is

$$q^* = \left(\frac{h}{1-h}\frac{1}{\binom{2N-1}{N}}\right)^{1/(N-1)}$$

More noise is optimal when there are more hackers and less is optimal when there are more observations. If $\frac{h}{1-h} \ge {\binom{2N-1}{N}(1/2)^{N-1}}$ then the optimal noise level is $q^* = 1/2$.

Proposition 1 gives the optimal dissemination noise in closed form. With more hackers, screening out their misguided policies becomes more important, so the optimal noise level increases. With more observations, the same level of noise can create more baits, so the principal can dial back the noise to provide more accurate data to help the mavens.

The principal cannot hope for an expected payoff higher than 1 - h. This first-best benchmark corresponds to the policymaker always implementing the correct policy when the agent is a maven, and not implementing any policy when the agent is a hacker (recall that hackers have zero probability of reporting the true cause). As the number of observations Ngrows large, the principal's expected payoff under the optimal noise approaches this first-best benchmark.

Proposition 2. For any 0 < h < 1, the principal's expected payoff under the optimal noise level approaches 1 - h as $N \to \infty$.

That is to say, injecting the optimal level of noise is asymptotically optimal among all mechanisms for screening the two agent types, including mechanisms that involve a hold-out dataset, or take on more complex forms that we have not considered in our analysis.

3.3 Dissemination Noise and *p*-Values Thresholds

So far, we have taken the policymaker's test as exogenously given, so that the agent's proposal a passes only if $X_n^a = Y_n$ for every observation n. Now suppose the principal can choose both the level of noise $q \in [0, 1/2]$ and a passing threshold $\underline{N} \in \{1, ..., N\}$ for the test, so that a proposal passes whenever $X_n^a = Y_n$ for at least \underline{N} out of the N observations.

Proposition 3. When the principal can optimize over both the passing threshold and the noise level, the optimal threshold is $\underline{N} = N$ and the optimal noise level is the same as in Proposition 1.

The main intuition is that the passing threshold does not influence either the hacker or the maven's behavior. In particular, the hacker's payoff-maximizing strategy always involves proposing a policy a so that $X_n^a = Y_n$ in every observation n, as this maximizes the probability of passing a test with any threshold. Lowering the passing threshold hurts the principal when she faces a hacker, since it means the policymaker implements misguided policies more often.

We can interpret this result to say that stringent *p*-value thresholds and dissemination noise are complementary tools for screening out *p*-hackers and misguided policies. We can think of different passing thresholds as different *p*-value thresholds, with the threshold $N = \underline{N}$ as the most stringent *p*-value criterion that one could impose in this environment. Benjamin et al. (2018)'s article about lowering the "statistical significance" *p*-value threshold for new findings includes the following discussion:

"The proposal does not address multiple-hypothesis testing, P-hacking, [...] Reducing the P value threshold complements — but does not substitute for solutions to these other problems."

Our result formalizes the sense in which reducing p-value threshold complements dissemination noise in improving social welfare from research.

4 Dynamic Environment with Data Reuse

Our discussion of the static problem presumes that the agents' proposals are tested on the raw dataset, but the raw data itself is never publicly revealed. In practice, it may be hard to credibly conduct these tests on a secret dataset because the data being used for testing may have to be made public for the sake of transparency. We now turn to a model of periodic releases of noisy data – multiple noisy "waves" of the data are made public over time, which are then used to test the most recent policy proposals. A policy proposal made in February of 2021, for example, would be tested using the March release of noisy data. A March proposal would be tested against the April release.

In the dynamic version of the model, time works in the hackers' favor, as *p*-hacking becomes easier when data is reused. Hackers can exploit all past releases of the noisy data to propose policies that are increasingly likely to pass the policymaker's test. As we shall see, in the end, the principal will rationally give up on adding noise to test data, and will release the original raw dataset. At that point, the hacker can always find misguided policies that pass the test and get implemented by the policymaker. The promise of using noisy data to deal with *p*-hacking is real, but finitely lived.

In the dynamic version of our model, time is discrete and infinite: t = 0, 1, 2, ... In period 0, the principal receives a raw dataset as before, but with the following changes compared to the baseline static model:

- There is a countably infinite number of outcome variables, $(Y^t)_{t=0,1,2,\ldots}$. A true cause $a_t^* \in A$ is drawn uniformly at random from A for each outcome Y^t . Suppose for simplicity the maven knows the true cause of every outcome, so red herrings are not generated.
- For simplicity, suppose there is only a single observation N = 1 of the outcomes and the covariates. This is for tractability so that the state space of the resulting model becomes one-dimensional. It is, of course, an extreme version of the assumption of a wide dataset.
- Suppose the unconditional distribution of each outcome variable and each covariate is Bernoulli(κ) for some $0 < \kappa < 1$. The baseline model looked at the case where $\kappa = 0.5$.

These simplifying changes allow us to focus on the intertemporal tradeoffs facing the principal. She will have a short-term incentive to decrease noise and thus improve the quality of tests for current proposals, but a long-term incentive to increase noise so as to plant baits for future hackers. The intertemporal tradeoff will be affected by a "stock of randomness" that is decreased as time passes.

In each period the principal releases a possibly noisy version of the data: in period t she releases a dataset $\mathcal{D}(q_t)$ after adding a level q_t of noise to the raw dataset. The parameter q_t is, as before, the probability that each X^a is flipped. Each release is a *testing dataset*.

In each period $t = 1, 2, \ldots$, society is interested in enacting a policy to target the true cause behind the outcome $Y^{m(t)}$, where m(t) is the t-th outcome with a realization of 1 in the principal's dataset. So, in the dynamic model we interpret an outcome realization of 0 as benign and an outcome realization of 1 as problematic and requiring intervention. A short-lived agent arrives in each period t; the agent is a hacker with probability h and a maven with complementary probability. If the agent is a maven, recall that we are assuming the agent always knows and proposes the true cause of $Y^{m(t)}$. If the agent is a hacker, he uses all of the testing datasets released by the principal up to time t - 1 to make a proposal that maximizes the chance that the proposal is implemented. After receiving the agent's proposal a, the principal generates and publishes period t's testing dataset $\mathcal{D}(q_t)$. The policymaker implements policy a if $Y^{m(t)} = \hat{X}^a$ in this period's (possibly noisy) testing dataset. In period t, the principal gets a payoff of 1 if the true cause for $Y^{m(t)}$ passes the test, -1 if any other covariate passes the test, and 0 if the proposal is rejected. The principal maximizes expected discounted utility with discount factor $\delta \in (0, 1)$

In each period $t \ge 2$, a hacker proposes a policy a with $X^a = 1$ in all of the past testing datasets. Such a exists because there are infinitely many policies. (In the first period, the hacker has no information and proposes a policy uniformly at random.) Suppose a covariate a that shows as "1" in all the noisy testing datasets up to period t - 1 has some b_t chance of being a *bait*, that is $X^a \ne 1$ in the raw data. Then the principal's utility today from releasing a testing dataset with noise level q_t is

$$u(q_t; b_t) := (1-h)(1-q_t) + h(-(1-b_t)(1-q_t) - b_t q_t).$$

In the expression for u, $(1-h)(1-q_t)$ is the probability that the agent is a maven and the value of the true cause for Y^t in the period t testing dataset, $\hat{X}^{a_t^*}$, has not been flipped. The term $(1-b_t)(1-q_t)$ represents the probability that the hacker's policy is not a bait and its covariate value has not been flipped in the testing dataset. Finally, b_tq_t is the probability that the hacker's policy is a bait, but its covariate value has been flipped in the testing dataset.

The principal's problem is similar to an intertemporal consumption problem. We can think of b_t as a stock variable that gets consumed over time. But rather than a stock of some physical capital, it measures the *stock of randomness* in the principal's raw dataset. This stock depletes as more and more noisy versions of the data are made public. We view u(q; b) as the principal's flow utility from "consuming" $\frac{1}{2} - q$, where the stock of randomness left is b, and the stock evolves according to $b_{t+1} = \frac{b_t q_t}{(1-b_t)(1-q_t)+b_t q_t}$. The intertemporal tradeoffs faced by the principal are captured by $\frac{\partial u}{\partial q} < 0$, $\frac{\partial u}{\partial b} > 0$, and

The intertemporal tradeoffs faced by the principal are captured by $\frac{\partial u}{\partial q} < 0$, $\frac{\partial u}{\partial b} > 0$, and $\frac{\partial b_{t+1}}{\partial q_t} > 0$. In words, adding less noise to the testing dataset today gives higher utility today, since the maven's correct policy is more likely to pass the test and the hacker's misguided policy is more likely to get screened out. But this depletes the stock of randomness faster and makes it harder to defend against future hackers.

Our next result shows that, in every optimal solution to the principal's problem, the stock of randomness is always depleted in finite time. The basic idea is that noise has decreasing returns: the marginal effect of noise on slowing the decline of b_{t+1} is reduced as b_t decreases. There is a time t^* at which the principal abandons the use of noise.

Proposition 4. Suppose that h < 1/2 and $p \in (0,1)$. Let $\{(b_t, q_t)\}$ be a solution to the principal's problem. Then, for all t, $q_t < 1/2$ and b_t is (weakly) monotonically decreasing. There t^* such that

- If $t < t^*$ then $b_{t+1} < b_t$;
- If $t \ge t^*$ then $q_t = 0$ and $b_{t+1} = 0$.

Figure 4 shows an example with $\kappa = 0.01$, $\delta = 0.99$, and h = 0.45. In period 1, a hacker has a 1% chance of guessing a covariate that would validate in the raw dataset. The principal releases noisy testing datasets at the end of periods 1, 2, 3, and 4. In period 5, a hacker can look for a covariate that has a value of "1" in each of the four testing datasets from the previous periods, and propose it as the model for today's outcome variable $Y^{m(5)}$. This proposal will validate in the raw dataset with more than 65% probability, reflecting a weakening defense against *p*-hackers as data is reused and the stock of randomness depletes. At this point, the principal finds it optimal to give up on dissemination noise and releases the raw dataset as the testing dataset at the end of period 5. In every subsequent period, both agent types will propose passing policies, so the policymaker implements correct policies 55% of the time and misguided policies 45% of the time.

5 Discussion and Extensions

The model we have laid out is clearly stylized to focus on the central ideas. We explore a number of ways in which its simplifying assumptions can be relaxed. First, we consider non-

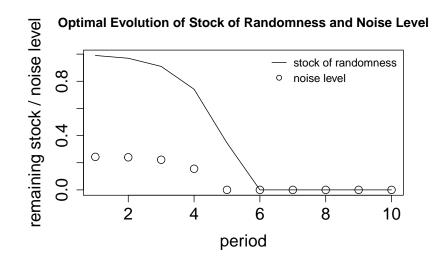


Figure 4: The evolution of the stock of randomness (i.e., the probability b_t that the hacker's best guess a is a bait with $X^a \neq 1$ in the raw dataset) and the noise level in an environment with 45% hackers, discount factor $\delta = 0.99$, and an unconditional probability $\kappa = 0.01$ that each covariate is equal to 1.

i.i.d. observations, such as those in time series data, or data from social networks. Second, we look at a model in which the maven can face a red herring that is harder to detect than we have assumed so far. Third, we relax the assumption of a continuum of potential covariates. Finally, we relax the assumption that there exists a correct explanation for the outcome variable in the data.

5.1 Non-i.i.d. Observations

In the baseline model, for each $a \in A$ the raw data contains N i.i.d. observations of the a covariate X^a . This gives a vector $X^a \in \{0,1\}^N$ with independent and identically-distributed components X^a_n . The i.i.d. assumption rules out certain applications where there is natural dependence between different observations of the same covariate, such as data from social networks, panel data, or time-series data. We now relax this assumption. For each policy a there is associated a covariate $X^a \in \{0,1\}^N$, but the ex-ante distribution of X^a is given by an arbitrary, full-support $\mu \in \Delta(\{0,1\}^N)$. (Full support means that $\mu(x) > 0$ for every $x \in \{0,1\}^N$.)

The model is otherwise the same as the static model of Section 3. In particular, the true cause and the red herring covariates still exhibit perfect correlation and perfect negative correlation with the outcome variable, viewed as random vectors in $\{0, 1\}^N$. To be concrete, we first generate the outcome variable $Y \sim \mu$. Then we draw the true cause $a^* \in A$ uniformly at random and put $X^{a^*} = Y$. Next, we draw the red herring $a^r \in A$ uniformly at random and put $X^{a^r} = 1 - Y$. Finally, for each $a \in A \setminus \{a^*, a^r\}$, generate $X^a \sim \mu$ independently (and independently of Y).

From the raw dataset (Y, X), the principal generates and releases a noisy dataset (Y, \hat{X})

where $\hat{X}_n^a = X_n^a$ with probability 1 - q and $\hat{X}_n^a = 1 - X_n^a$ with complementary probability, independently across covariates a and observations n. The agent, who may be a maven or a hacker, makes a proposal $a \in A$. The proposal passes the test and gets implemented as policy if $Y_n = X_n^a$ in the raw dataset for every observation n.

As in Section 3, the principal's expected payoff from choosing noise level q is

$$-hV_{\text{hacker}}(q) + (1-h)V_{\text{maven}}(q),$$

where $V_i(q)$ is the probability that agent type *i*'s recommendation passes the policymaker's test in the raw data, when the data is released with noise level q. To show that a small amount of noise still improves the principal's expected payoff, we first show that the hacker's payoff-maximizing strategy is still to propose a covariate a with $Y_n = \hat{X}_n^a$ for every observation n in the noisy data. That is, regardless of how the N observations are correlated, there is nothing more "clever" that a hacker could do to increase the probability of passing the test than to "maximally p-hack" and propose a covariate that appears perfectly correlated with the outcome variable in the noisy dataset.

Lemma 3. For any $y \in \{0,1\}^N$, $\mathbb{P}[X^a = y \mid \hat{X}^a = x]$ is maximized across all $x \in \{0,1\}^N$ at x = y, for any $0 \le q \le 1/2$ and full-support μ .

Using the hacker's optimal behavior in Lemma 3, we can show that a small amount of dissemination noise will differentially impact the two types' chances of passing the test, thus it improve the principal's expected payoff as in the case when the observations are i.i.d.

Proposition 5. For any full support $\mu \in \{0,1\}^N$, $V'_{maven}(0) = 0$ while $V'_{hacker}(0) < 0$. In particular, there exists $\bar{q} > 0$ so that any noise level $0 < q \leq \bar{q}$ is strictly better than q = 0.

When the raw dataset consists of correlated observations — for example, data on individuals who influence each other in a social network or time series data of different economic indicators — it may be unreasonable for the principal to only release some of the observations (e.g., only the time series data for even-number years) and keep the rest of the raw dataset as a secret holdout set to test the agent's proposal and identify the *p*-hackers. Our procedure of releasing all of the observations infused with i.i.d. dissemination noise may be more reasonable in such contexts, and Proposition 5 shows our main insight continues to be valid. Even when the observations have arbitrary correlation, which the hackers may take advantage of in their data mining, a small amount of dissemination noise still strictly improves the principal's expected payoff.

5.2 More Misleading Red Herrings

In the baseline model of Section 3, we assumed that the "red herring," the covariate that the maven considers as a competing mechanism for the outcome Y, is in fact perfectly negatively correlated with Y. This corresponds to an extreme kind of complementarity between theory and data in learning the true cause, as even a small amount of data can disprove the theoretically plausible alternative and identify the truth.

We now consider a situation where the red herring is more misleading, and not always easily ruled out by the data. We allow the red herring to be just like any other covariate in A, so that it is simply uncorrelated with the outcome instead of perfectly negatively correlated. Formally, the covariate for the true cause $a^* \in A$ is perfectly correlated with Y with $Y = X^{a^*}$. There is also one false specification, $a^r \in A$. The true cause and the red herring are drawn independently from the uniform distribution on A = [0, 1]. The maven knows that the true specification is either $Y = X^{a^*}$ or $Y = X^{a^r}$, and assigns them equal probabilities. Covariates X^a where $a \in A \setminus \{a^*\}$ are independent Bernoulli(1/2) variables that are also independent of Y. So, the only modification relative to the baseline model is that X^{a^r} is also independent of Y.

The principal's raw dataset consists of a finite number N of independent observations from $(Y, (X^a)_{a \in A})$, according to the joint distribution we have just described. The principal releases a noisy dataset $\mathcal{D}(q)$ with noise level $0 \leq q \leq 1/2$. It is easy to see that the change in how we model the red herring covariate does not affect the optimal behavior of either the hacker or the maven. A hacker proposes some covariate a that perfectly correlates with Yin the noisy dataset. A maven chooses between a^* and a^r according to how they correlate with Y in the noisy data, randomizing if there is a tie. When the red herring covariate is independent of the outcome in the raw dataset, the maven falls for the red herring with a higher probability for every level of noise. Also, unlike in the baseline model where the maven gets rejected by the policymaker if he happens to propose the red herring, here the maven may propose a misguided policy that passes the test if all N realizations of X^{a^r} perfectly match that of the outcome Y in the raw dataset.

Our next result implies that a strictly positive amount of dissemination noise still improves the principal's expected payoffs given "reasonable" parameter values.

Proposition 6. The derivative of the principal's expected payoff, as a function of the noise level q, is $hN - (1 - h)N(N + 1)2^{-(N+1)}$ when evaluated at q = 0. This derivative is strictly positive when $h > \frac{N+1}{2^{N+1}+N+1}$. In particular, when this condition on h is satisfied, there exists $\bar{q} > 0$ so that any noise level $0 < q \leq \bar{q}$ is strictly better than q = 0.

When the red herring covariate is perfectly negatively correlated with the outcome variable, we found that the optimal level of noise is always strictly positive. Proposition 6 says this result remains true even when the red herring can be more misleading, provided there are enough hackers relative to the number of observations in the data. The lowest amount of hackers required for dissemination noise to be useful converges to 0 at an exponential rate as N grows. For example, even when there are only N = 10 observations, the result holds whenever more than 0.53% of all researchers are p-hackers.

5.3 Finite Number of Covariates

In the baseline model, we imagine there is a continuum of covariates $a \in A = [0, 1]$. This represents an environment with a very "wide" dataset, where there are many more candidate econometric models than observations. But the main idea behind our result remains true if there is a finite but large number of covariates.

Suppose $A = \{1, 2, ..., K\}$, so there are $2 \leq K < \infty$ covariates. As in the baseline model, a true cause and a red herring are drawn from the set of all covariates, with all pairs $(a^*, a^r) \in A^2$, $a^* \neq a^r$ equally likely. The outcome Y is perfectly positively correlated with the true cause, so $Y = X^{a^*}$. The other covariates are independent of the outcome, including the red herring covariate (as in the extension in Section 5.2).

Once (a^*, a^r) are drawn, we have fixed a joint distribution among the K + 1 random variables $(Y, X^1, ..., X^K)$. The raw dataset consists of N independent observations drawn from this joint distribution. The principal releases a noisy version of the dataset with noise level $q \in [0, 1/2]$ as before, where each observation of each covariate is flipped with probability q. The agent's utilities and the policymaker's test remain the same as in the baseline model.

As the number of covariates K grows, there is more scope for p-hacking to generate misguided policies. This happens for two reasons. First, holding fixed the policymaker's test and the number of observations, it is easier for the p-hacker to find a covariate that passes the test when there are more covariates to data mine. Second, the probability that the p-hacker proposes an incorrect policy also increases with K. When the number of covariates is finite, a p-hacker has a positive probability of stumbling upon the true cause by chance, but this probability converges to 0 as K goes to infinity. As the statistical environment becomes more complex and the number of potential models explodes ($K \to \infty$), not only is the p-hacker more likely to pass the test, but his proposal also leads to a misguided policy with a higher probability conditional on passing.

In fact, the social harm of a *p*-hacker converges to that of the baseline model with a continuum of covariates as $K \to \infty$. As a result, we can show that a small amount of dissemination noise improves the principal's payoffs relative to no noise when K is finite but large, provided the fraction of hackers is not too close to 0.

Proposition 7. Let the number of observations N and the fraction of hackers 0 < h < 1 be fixed, and suppose $h > \frac{N+1}{2^{N+1}+N+1}$. There exists a noise level q' > 0 and an integer \underline{K} so that when there are K covariates with $K \geq \underline{K}$, the principal does strictly better with noise level q' than noise level 0.

5.4 No True Cause

We turn to a version of our environment where all models are wrong. Suppose that, with some probability, none of the covariates in the dataset is the causal mechanism behind the outcome. As in the baseline model, there is a continuum of covariates $(X^a)_{a \in [0,1]}$ and an outcome variable Y. Nature draws a^* and a^r uniformly at random from [0,1]. With probability $0 < \beta \leq 1$, the covariate a^* is the true cause and X^{a^*} is perfectly correlated with Y. But with the complementary probability, a^* is another red herring and X^{a^*} is perfectly negatively correlated with Y (just as X^{a^r} is). The maven observes a^r and a^* — the maven does not know which is which, and does not know whether a^* is the true cause or another red herring.

The agent can either report a covariate $a \in A$, or report \emptyset indicating that none of the covariates is the true cause. If the agent reports a covariate, the policymaker implements it if and only if it passes the policymakers' test (that is, if it is perfectly correlated with Y in the original dataset). The principal gets 1 if the true cause is implemented, 0 if the proposal is rejected, and -1 if any other covariate is implemented: so when the data does not contain the true cause, the principal gets -1 no matter which policy gets implemented. If the agent reports \emptyset , then no policy is implemented and the principal gets 0.

The agent gets 0 < w < 1 from being right (either reporting the true cause when there is one, or reporting \emptyset when no true cause exists in the dataset), and gets 1 - w when the

reported covariate is implemented.

Proposition 8. Suppose w > 3/4 and $\beta > w$. Then there exists some $\bar{q} > 0$ so that the principal strictly prefers any q level of noise with $0 < q \leq \bar{q}$ to 0 noise.

This result says that even when there is some probability that none of the covariates is the true cause, provided this probability is not too high and agents put enough weight on being right, a small enough amount of dissemination noise is still strictly better than no noise.

6 Conclusion

We propose that the practice of releasing noisy versions of raw data has benefits beyond the privacy protection guarantees for which it is currently being used. When noise is added to a dataset, it serves to bait uninformed *p*-hackers into finding correlations that can be shown to be spurious. The paper investigates these ideas in a simple model that captures the tradeoff between preventing hackers from passing off false findings as true, and harming "legitimate" research that seeks to test an ex-ante hypothesis.

The paper is focused on the basic tradeoffs involved in whether noise should be added at all, and does not address some of the more practical issues in implementing our proposal. One practical issue is that noisy data leads to biased statistical estimates, but for many common statistical procedures there is a simple fix (at least for large datasets). We imagine that the statistical agency would release information on the probability distribution of the noise it used. It is then possible to compute, and thus at least asymptotically correct for, the bias induced by noise. Another issue is related to the periodic releases of noisy data we have discussed in Section 4. How frequent should they be? There would likely be a conflict of interest between researchers who want frequent releases, and policy makers (or journal editors) who wish to preserve the stock of randomness. One solution might involve combining our proposal with the differentially private access to the hold-out data advocated by Dwork et al. (2015). Finally, our model is stylized and not suited to a precise quantitative recommendation of how much noise should be added. There is clearly scope for further research in refining these questions.

References

- ABRAMS, E., J. LIBGOBER, AND J. A. LIST (2021): "Research Registries: Taking Stock and Looking Forward," *Working Paper*.
- ALTMEJD, A., A. DREBER, E. FORSELL, J. HUBER, T. IMAI, M. JOHANNESSON, M. KIRCHLER, G. NAVE, AND C. CAMERER (2019): "Predicting the replicability of social science lab experiments," *PloS one*, 14, e0225826.
- BENJAMIN, D. J., J. O. BERGER, M. JOHANNESSON, B. A. NOSEK, E.-J. WAGENMAK-ERS, R. BERK, K. A. BOLLEN, B. BREMBS, L. BROWN, C. CAMERER, ET AL. (2018): "Redefine statistical significance," *Nature Human Behaviour*, 2, 6–10.

- CAMERER, C. F., A. DREBER, E. FORSELL, T.-H. HO, J. HUBER, M. JOHANNES-SON, M. KIRCHLER, J. ALMENBERG, A. ALTMEJD, T. CHAN, E. HEIKENSTEN, F. HOLZMEISTER, T. IMAI, S. ISAKSSON, G. NAVE, T. PFEIFFER, M. RAZEN, AND H. WU (2016): "Evaluating replicability of laboratory experiments in economics," *Science*, 351, 1433–1436.
- CAMERER, C. F., A. DREBER, F. HOLZMEISTER, T.-H. HO, J. HUBER, M. JOHANNES-SON, M. KIRCHLER, G. NAVE, B. A. NOSEK, T. PFEIFFER, ET AL. (2018): "Evaluating the replicability of social science experiments in Nature and Science between 2010 and 2015," *Nature Human Behaviour*, 2, 637–644.
- CHAO, M.-T. AND W. STRAWDERMAN (1972): "Negative moments of positive random variables," *Journal of the American Statistical Association*, 67, 429–431.
- DI TILLIO, A., M. OTTAVIANI, AND P. N. SØRENSEN (2017): "Persuasion bias in science: can economics help?" *The Economic Journal*.
- DI TILLIO, A., M. OTTAVIANI, AND P. N. SØRENSEN (2021): "Strategic sample selection," *Econometrica*, 89, 911–953.
- DWORK, C., V. FELDMAN, M. HARDT, T. PITASSI, O. REINGOLD, AND A. ROTH (2015): "The reusable holdout: Preserving validity in adaptive data analysis," *Science*, 349, 636–638.
- EVANS, T., L. ZAYATZ, AND J. SLANTA (1998): "Using Noise for Disclosure Limitation of Establishment Tabular Data," *Journal of Official Statistics*, 14, 537–551.
- FELGENHAUER, M. AND P. LOERKE (2017): "Bayesian persuasion with private experimentation," *International Economic Review*, 58, 829–856.
- FELGENHAUER, M. AND E. SCHULTE (2014): "Strategic private experimentation," American Economic Journal: Microeconomics, 6, 74–105.
- R. HAWES, М. AND RODRIGUEZ (2021): "Determining the Privacyloss Budget: Research into Alternatives Differential Privacy," to https://www2.census.gov/about/partners/cac/sac/meetings/2021-05/ presentation-research-on-alternatives-to-differential-privacy.pdf.
- HENRY, E. (2009): "Strategic disclosure of research results: The cost of proving your honesty," *The Economic Journal*, 119, 1036–1064.
- HENRY, E. AND M. OTTAVIANI (2019): "Research and the approval process: the organization of persuasion," *American Economic Review*, 109, 911–55.
- IMAI, T., K. ZEMLIANOVA, N. KOTECHA, AND C. F. CAMERER (2017): "How common are false positives in laboratory economics experiments? Evidence from the p-curve method," *Working Paper*.

- IOANNIDIS, J. P. (2005): "Why most published research findings are false," *PLoS medicine*, 2, e124.
- OPEN SCIENCE COLLABORATION (2015): "Estimating the reproducibility of psychological science," *Science*, 349.
- SIMMONS, J. P., L. D. NELSON, AND U. SIMONSOHN (2011): "False-positive psychology: Undisclosed flexibility in data collection and analysis allows presenting anything as significant," *Psychological science*, 22, 1359–1366.
- SIMONSOHN, U., L. D. NELSON, AND J. P. SIMMONS (2014): "P-curve: a key to the file-drawer." Journal of experimental psychology: General, 143, 534.
- US CENSUS BUREAU (2021a): "Census Bureau Sets Key Parameters to Protect Privacy in 2020 Census Results," https://www.census.gov/newsroom/press-releases/2021/ 2020-census-key-parameters.html.

(2021b): "Technical Documentation for Statistics of U.S. Businesses," https://www.census.gov/programs-surveys/susb.html.

WOOLSTON, C. (2015): "Psychology journal bans P values," Nature, 519, 9–9.

7 Proofs

7.1 Proof of Lemma 1

Proof. Any strategy of the hacker leads to zero probability of proposing the true cause, so the hacker finds it optimal to just maximize the probability of the proposal passing the test. If the hacker proposes a covariate that matches Y in n_1 observations and mismatches in n_0 observations, then the distribution of the number of matches in the raw dataset is $\operatorname{Binom}(n_0, q) + \operatorname{Binom}(n_1, 1 - q)$. A covariate that matches the outcome variable in every observation in noisy dataset will have a distribution of $\operatorname{Binom}(n_0 + n_1, 1 - q) = \operatorname{Binom}(n_0, 1 - q) + \operatorname{Binom}(n_1, 1 - q)$ as its number of matches in the raw dataset, and $\operatorname{Binom}(n_0, 1 - q)$ strictly first-order stochastic dominates $\operatorname{Binom}(n_0, q)$ if $n_0 \ge 1$ and q < 1/2. Therefore the hacker finds it optimal to propose any $a \in A$ that satisfies $\hat{X}_n^a = Y_n$ for every $1 \le n \le N$.

For the maven, since the weight on being correct is more than 1/2, it is never optimal to propose covariates other than a^* or a^r since these have zero chance of being the true cause. Out of the two candidate covariates that the maven narrows down to, the one that matches Y in more observations in the noisy dataset has a higher posterior probability of being the true cause. Note that if the maven proposes a^r , the policymaker always rejects the proposal since $X^{a^r} = 1 - Y$ in the raw dataset. Also, if the maven proposes a^* , it always passes the test since $X^{a^*} = Y$ in the raw dataset. \Box

7.2 Proof of Lemma 2

Proof. Without loss, look at the case where $Y_n = 1$ in every observation n. The hacker picks a policy a where $X_n^a = 1$ in every observation in the noisy dataset, so

$$V_{\text{hacker}}(q) = (1-q)^N.$$

For the maven, there are 2N bits of observations on the variables X^{a^*} and X^{a^r} . If strictly fewer than N bits are flipped, then the maven recommends the correct policy. If exactly N bits are flipped, then the maven recommends the correct policy 1/2 of the time. So,

$$V_{\text{maven}}(q) = \left(\mathbb{P}[\text{Binom}(2N, q) < N] + \frac{1}{2}\mathbb{P}[\text{Binom}(2N, q) = N]\right)$$

We have

$$V'_{\text{maven}}(q) = \frac{d}{dq} \left(\mathbb{P}[\text{Binom}(2N,q) < N] + \frac{1}{2} \mathbb{P}[\text{Binom}(2N,q) = N] \right)$$
$$= \frac{d}{dq} \left(\mathbb{P}[\text{Binom}(2N,q) \le N] - \frac{1}{2} \mathbb{P}[\text{Binom}(2N,q) = N] \right)$$
$$= -2N \cdot \mathbb{P}[\text{Binom}(2N-1,q) = N] - \frac{1}{2} \frac{d}{dq} \left(q^N (1-q)^N \binom{2N}{N} \right),$$

where the last step used the identity that $\frac{d}{dq}\mathbb{P}[\operatorname{Binom}(M,q) \leq N] = -M \cdot \mathbb{P}[\operatorname{Binom}(M-1,q) = N]$. Continuing,

$$-2N \cdot q^{N}(1-q)^{N-1} {\binom{2N-1}{N}} - \frac{1}{2} {\binom{2N}{N}} N(q^{N-1}(1-q)^{N} - q^{N}(1-q)^{N-1})$$

= ${\binom{2N-1}{N}} Nq^{N-1}(1-q)^{N-1} \left(-2q - \frac{1}{2} \cdot 2 \cdot ((1-q)-q)\right),$

using the identity $\binom{2N}{N} = 2 \cdot \binom{2N-1}{N}$. Rearranging shows the lemma.

7.3 Proof of Proposition 1

Proof. Using the Lemma 2,

$$\frac{d}{dq}\left[-hV_{\text{hacker}}(q) + (1-h)V_{\text{maven}}(q)\right] = hN(1-q)^{N-1} - (1-h)\binom{2N-1}{N}Nq^{N-1}(1-q)^{N-1}.$$

The FOC sets this to 0, so $h - (1-h) \binom{2N-1}{N} q^{N-1} = 0$. Rearranging gives $q^* = \left(\frac{h}{1-h} \frac{1}{\binom{2N-1}{N}}\right)^{1/(N-1)}$. We know $h \mapsto \frac{h}{1-h}$ is increasing, so $\frac{\partial q^*}{\partial h} > 0$. We know $N \mapsto \binom{2N-1}{N}$ is increasing in N, therefore both the base and the exponent in q^* decrease in N, so $\frac{\partial q^*}{\partial N} < 0$.

7.4 Proof of Proposition 2

Proof. For any fixed noise level 0 < q < 0.5, the principal's expected payoff with N observations is $-h \cdot (1-q)^N + (1-h) \cdot \left[\sum_{k=0}^{N-1} q^k (1-q)^{2N-k} \cdot \binom{2N}{k} + \frac{1}{2} \cdot q^N \cdot (1-q)^N \cdot \binom{2N}{N}\right]$. We have $\lim_{N\to\infty} (1-q)^N = 0$, while $\sum_{k=0}^{N-1} q^k (1-q)^{2N-k} \cdot \binom{2N}{k}$ is the probability $\mathbb{P}[B(2N,q) \le N-1]$ with B(2N,q) a binomial random variable with 2N trials and a success rate q strictly less than 0.5. We have $\lim_{N\to\infty} \mathbb{P}[B(2N,q) \le N-1] = 1$. The limit of this expression as $N \to \infty$ is 1-h. The principal's expected payoff using the optimal level of noise for each observation size N must be even higher, so it must also converge to 1-h.

7.5 Proof of Proposition 3

Proof. The principal's expected utility conditional on the agent being a maven is the same for every $\underline{N} \in \{1, ..., N\}$, since the maven always proposes either a^* or a^r depending on which covariate matches Y in more observations, and the proposal passes the \underline{N} threshold if and only if it is a^* , since $X^{a^r} = 1 - Y$ does not match the outcome in any observation in the raw dataset.

As shown in the proof of Lemma 1, the distribution of the number of matches between X^a and Y in the raw dataset increases in the first-order stochastic sense with the number of matches between \hat{X}^a and Y in the noisy dataset. So, for any test threshold \underline{N} , the hacker finds it optimal to propose a covariate a with $\hat{X}^a_n = Y_n$ for every n.

Therefore, the only effect of lowering N from N is to increase the probability of the hacker's misguided policies passing the test.

7.6 Proof of Proposition 4

Proof. Define 1 minus the state, f = 1 - b. Define u(q, f) as the principal's expected utility today from releasing testing set with noise level q when the hacker's best guess has 1 - f chance of being a bait in the raw dataset. We are studying the Bellman equation

$$v(f) = \max\{u(q, f) + \delta v \left(\frac{f(1-q)}{f(1-q) + (1-f)q}\right) : q \in [0, 1/2]\}$$

First we argue that $v : [0,1] \to \mathbb{R}$ is monotone increasing and convex. Let $C_B([0,1])$ denote the set of continuous bounded functions on [0,1]. Recall that v is the unique fixed point of the Bellman operator $T : C_B([0,1]) \to C_B([0,1])$, with

$$Tw(f) = \max\{u(q;b) + \delta w\left(\frac{bq}{(1-b)(1-q) + bq}\right) : q \in [0, 1/2]\}.$$

Observe that $b \mapsto \frac{bq}{(1-b)(1-q)+bq}$ is concave when $q \leq 1/2$ (its second derivative is $\frac{q(1-q)(2q-1)}{[(1-b)(1-q)+bq]^3}$). Then when w is convex and monotone increasing, so is $b \mapsto w\left(\frac{bq}{(1-b)(1-q)+bq}\right)$, as the composition of a concave function and a monotone decreasing convex function is convex. Finally, Tw is convex because $f \mapsto u(q, f)$ is convex (linear), and Tw thus is the pointwise maximum of convex functions. And Tw is monotone decreasing. The fixed point v of T is the limit of $T^n w$, starting from any monotone decreasing and convex $w \in C_B([0, 1])$, so v is monotone decreasing and convex.

Observe that $f \leq \frac{f(1-q)}{f(1-q)+(1-f)q} = \theta(q, f)$, so along any path (q_t, f_t) , f_t is monotone (weakly) increasing. In consequence, if f_t is large enough, $f_{t'}$ will be large enough for all $t' \geq t$.

Recall that

$$u(q, f) = (1 - h)[(1 - q_0)^3(1 + q_0) - q] - h[f(1 - q) + (1 - f)q]$$

 \mathbf{SO}

$$\partial_q u(q, f) = -1 + 2hf < 0$$

as h < 1/2. Hence, we have that

 $u(0,f) = (1-h)(1-q_0)^3(1+q_0) - hf \ge u(q,f) \ge (1-h)[(1-q_0)^3(1+q_0) - 1/2] - h(1/2) = u(1/2,f).$

Note that $\theta(1/2, f) = f$, so that

$$v(f) \ge \frac{(1-h)(1-q_0)^3(1+q_0)-1/2}{1-\delta}.$$

We proceed to show that $q_t < 1/2$. Observe that if, for some f_t it is optimal to set $q_t = 1/2$ then $f_{t+1} = \theta(q_t, f_t) = f_t$, and it will remain optimal to set $q_{t+1} = 1/2$. This means that, if it is optimal to set q = 1/2 for f, then $v(f) = \frac{(1-h)(1-q_0)^3(1+q_0)-1/2}{1-\delta}$. Since h < 1/2, u is strictly decreasing in q. So there is a gain in decreasing q from 1/2, which will result in transitioning to $f' = \theta(q, f) > f = \theta(1/2, f)$. But recall that $\frac{(1-h)(1-q_0)^3(1+q_0)-1/2}{1-\delta}$ is a lower bound on v. So $v(f') \ge v(f)$ and $v(f) \le v(f')$. Hence,

$$u(q, f) + \delta v(f') - [u(1/2, f) + \delta v(f)] = (2hf - 1)(q' - (1/2)) + \delta(v(f') - v(f))$$

$$\ge (2hf - 1)(q' - (1/2)) > 0.$$

Now we show that for f large enough, but bounded away from 1, it is optimal to set q = 0. Given that v is convex, it has a subdifferential: for any f there exists $\partial v(f) \in \mathbb{R}$ with the property that $v(f') \ge v(f) + \partial v(f)(f' - f)$ for all f'. Since v is monotone decreasing, $\partial v(f) \le 0$. Moreover, we can choose a subdifferential for each f so that $f \mapsto \partial v(f)$ is monotone (weakly) increasing.

Let q' < q. Suppose that q results in $f' = \theta(q, f)$ and q' in $f'' = \theta(q', f)$. The function θ is twice differentiable, with derivatives

$$\partial_x \theta(x, f) = \frac{-f(1-f)}{[f(1-x) + x(1-f)]^2} \text{ and } \partial_x^2 \theta(x, f) = \frac{2f(1-f)(1-2f)}{[f(1-x) + x(1-f)]^2}$$

Hence, $q \mapsto \theta(q, f)$ is concave when $f \ge 1/2$.

Now we have:

$$\begin{split} u(q',f) + \delta v(f'') &- [u(q,f) + \delta v(f')] = (2hf - 1)(q' - q) + \delta(v(f'') - v(f')) \\ &\geq (2hf - 1)(q' - q) + \delta\partial v(f')(f'' - f') \\ &\geq (2hf - 1)(q' - q) + \delta\partial v(f')\partial_q \theta(q,f)(q' - q) \\ &> \left[(1 - 2h) + \delta \underbrace{\partial v(f')}_{A} \underbrace{\frac{f(1 - f)}{[f(1 - q) + (1 - f)q]^2}}_{A} \right] (q - q'), \end{split}$$

where the first inequality uses the definition of subdifferential, and the second the concavity of θ , so that $f'' - f' \leq \partial \theta(q, f)(q' - q'')$, and the fact that $\partial v(f') \leq 0$. The last inequality uses that f < 1. Recall that 1 - 2h > 0.

For f close enough to 1, and since $\partial v(f') \leq 0$ are monotone increasing and therefore bounded below, we can make A as close to zero as desired. Thus, for f < 1 close to 1, we have that $u(q', f) + \delta v(f'') - u(q, f) + \delta v(f') > 0$ when q' < q. Hence the solution will be to set q = 0.

To finish the proof we show that $f_t \uparrow 1$ and hence there is t^* at which f_t is large enough that it is optimal to set $q_t = 0$.

Suppose that $f_t \uparrow f^* < 1$. Note that if $f' = \theta(q, f)$ then $q = \frac{f(1-f')}{f(1-f')+(1-f)f'}$. Thus (using K for the terms that do not depend on q or f)

$$u(q_t, f_t) = K - hf_t - (1 - 2hf_t) \left[\frac{f_t(1 - f_{t+1})}{f_t(1 - f_{t+1}) + (1 - f_t)f_{t+1}} \right] \to K - hf^* - (1 - 2hf^*)\frac{1}{2} = K - \frac{1}{2}$$

Then for any ε there is t such that $v(f_t) = \sum_{t' \ge t} \delta^{t'-t} u(q_{t'}, f_{r'}) < \frac{K - \frac{1}{2}}{1 - \delta} + \varepsilon$. On the other hand, if the principal sets $q_t = 0$ it gets $u(0, f_t) = K - hf_t$, and transitions to $1 = \theta(0, f_t)$. Hence the value of setting q = 0 at t is

$$u(0, f_t) + \delta \frac{u(0, 1)}{1 - \delta} = K - hf_t + \delta \frac{K - h}{1 - \delta} > \frac{K - h}{1 - \delta} > \frac{K - 1/2}{1 - \delta}.$$

as $f_t \le f^* < 1$ and h < 1/2.

Now choose ε such that $\frac{K-\frac{1}{2}}{1-\delta} + \varepsilon < \frac{K-h}{1-\delta}$. Then for t large enough we have

$$v(f_t) < u(0, f_t) + \delta \frac{u(0, 1)}{1 - \delta},$$

a contradiction because setting $q_t = 0$ gives the principal a higher payoff than in the optimal path.

Proof of Lemma 3 7.7

Proof. Let $y \in \{0,1\}^N$ and $q \in [0,1/2]$ be given. Let $\mu_q \in \Delta(\{0,1\}^N)$ be the distribution of covariate realizations in the noisy dataset with q level of noise. We have $\mathbb{P}[X^a = y \mid \hat{X}^a =$ $y] = \frac{(1-q)^N \cdot \mu(y)}{\mu_q(y)}$. Also, for any $x \in \{0,1\}^N$ so that y and x differ in k of the N coordinates, we have $\mathbb{P}[X^a = y \mid \hat{X}^a = x] = \frac{(1-q)^{N-k}q^k \cdot \mu(y)}{\mu_q(x)}$. Note that

$$\mu_q(x) = \sum_{z \in \{0,1\}^N} \mu(z) \cdot q^{D(z,x)} (1-q)^{N-D(z,x)}$$

where D(z, x) is the number of coordinates where z differs from x. By the triangle inequality, $D(z, y) \leq D(z, x) + D(x, y) = D(z, x) + k$. This shows for every $z \in \{0, 1\}^N$,

$$q^{D(z,y)}(1-q)^{N-D(z,y)} \ge q^{D(z,x)}(1-q)^{N-D(z,x)} \cdot (\frac{q}{1-q})^k.$$

So,

$$\mu_q(x) \le \left(\frac{q}{1-q}\right)^k \cdot \sum_{z \in \{0,1\}^N} \mu(z) \cdot q^{D(z,y)} (1-q)^{N-D(z,y)} = \left(\frac{q}{1-q}\right)^k \mu_q(y)$$

This shows

$$\frac{(1-q)^N \cdot \mu(y)}{\mu_q(y)} \ge \frac{(1-q)^N \cdot \mu(y)}{\mu_q(x) \cdot (\frac{1-q}{q})^k} = \frac{(1-q)^{N-k}q^k \cdot \mu(y)}{\mu_q(x)}.$$

7.8 Proof of Proposition 5

Proof. First, observe the maven will choose the covariate $a \in \{a^*, a^r\}$ whose noisy realization \hat{X}^a matches the outcome Y in more observations, regardless of μ . This is because the maven learns two candidates $a_1, a_2 \in A$ and knows either $(X^{a_1} = Y, X^{a_2} = 1 - Y)$ or $(X^{a_1} = 1 - Y, X^{a_2} = Y)$, equally likely. The likelihood of the former is $\frac{1}{2} \cdot q^{(N-m_1)+m_2}(1-q)^{m_1+(N-m_2)}$ and the likelihood of the latter is $\frac{1}{2} \cdot q^{m_1+(N-m_2)}(1-q)^{(N-m_1)+m_2}$, where m_1, m_2 count the numbers of observations n where $\hat{X}_n^{a_1} = Y_n$ an $\hat{X}_n^{a_2} = Y_n$, respectively. Since $q \in [0, 1/2]$, the first likelihood is larger if $m_1 > m_2$, and vice versa. Also, maven's proposal is a^* if and only if it passes the policymaker's test. Thus we see that for any μ , $V_{\text{maven}}(q)$ is the same as when the observations are i.i.d.

Given the hacker's behavior in Lemma 3, to prove $V'_{\text{hacker}}(0) < 0$ it suffices to show that for every $y \in \{0,1\}^N$ and μ , we have $\frac{\partial}{\partial q} \left[\mathbb{P}[X^a = y \mid \hat{X}^a = y] \right]_{q=0}^{q=0} < 0$. For $z, x \in \{0,1\}^N$, let D(z,x) count the number of coordinates where z differs from x. Let $\mu_q \in \Delta(\{0,1\}^N\}$ be the distribution of covariate realizations in the noisy dataset with q level of noise. We may write (using the fact $N \ge 2$) that $\mu_q(y) = \mu(y) \cdot (1-q)^N + \mu(z : D(z,y) = 1) \cdot (1-q)^{N-1}q + f(q^2)$ where $f(q^2)$ is a polynomial expression where every term contains at least the second power of q. Therefore, $\frac{\partial}{\partial q} \left[\frac{(1-q)^N \mu(y)}{\mu_q(y)} \right]_{q=0}$ is:

$$\mu(y) \cdot \left[\frac{-N(1-q)^{N-1}\mu_q(y) - (1-q)^N \cdot \left[-N\mu(y)(1-q)^{N-1} + \mu(z:D(z,y)=1) \cdot \left((1-q)^{N-1} + g(q)\right) \right]}{(\mu_q(y))^2} \right]_{q=0}$$

where f(0) = 0. Evaluating, we get $\mu(y) \cdot \frac{-N\mu(y) - [-N\mu(y) + \mu(z:D(z,y)=1)]}{(\mu(y))^2} = -\frac{\mu(z:D(z,y)=1)}{(\mu(y))}$. Since μ has full support, both the numerator and the denominator are strictly positive, so $\frac{\partial}{\partial q} \left[\mathbb{P}[X^a = y \mid \hat{X}^a = y] \right]_{q=0} < 0.$

7.9 Proof of Proposition 6

In this proof we adopt the following notation: we write d_Y for the realized vector Y_n , d^a for the realized vector X_n^a , for the *a*th covariate. In the noisy data, we use \tilde{d}^a for the realization of the noisy version of the *a* covariate. As in other results, it is without loss to analyze the case where $d_Y = \mathbf{1}$, so the policy maker will only accept a proposal *a* if it satisfies that $d^a = \mathbf{1}$ in the raw data.

First, we derive the posterior probability of $d^a = \mathbf{1}$ given a realization of \tilde{d}^a in the noisy dataset, and the resulting behavior of the hacker and the maven. The *n* component of \tilde{d}^a is denoted \tilde{d}^a_n .

Lemma 4. Suppose that \tilde{d}^a satisfies $\sum_n \tilde{d}_n^a = k$. We have $\mathbb{P}[d^a = \mathbf{1} \mid \tilde{d}^a] = (1-q)^k (q)^{N-k}$. In particular, the hacker chooses some action a with $\tilde{d}^a = \mathbf{1}$, and the maven chooses the policy with the higher number of 1's among \tilde{d}^{a^*} and \tilde{d}^{a^r} .

Proof. Consider any \tilde{d}^a with $\sum_n \tilde{d}^a_n = k$. In the noisy dataset, for any q, every vector in $\{0,1\}^N$ is equally likely. So the probability of the data for policy a having realization \tilde{d}^a is 2^{-N} . The probability of this realization in the noisy data and the realization being $d^a = \mathbf{1}$ in \mathcal{D} is $2^{-N} \cdot (1-q)^k (q)^{N-k}$. So the posterior probability is $(1-q)^k (q)^{N-k}$.

The hacker chooses an action a as to maximize $\mathbb{P}[d^a = \mathbf{1} \mid \tilde{d}^a]$. The term $(1-q)^k (q)^{N-k}$ is maximized when k = N, since $0 \le q \le 1/2$.

The maven sees vectors with k_1, k_2 numbers of 1's. The likelihood of the data given the first action is the correct one is $(1-q)^{k_1}(q)^{N-k_1} \cdot 2^{-N}$ (since all vectors are equally likely in the noisy dataset conditional on $Y = \mathbf{1}$, for $a \neq a^*$). This is larger than $(1-q)^{k_2}(q)^{N-k_2} \cdot 2^{-N}$ when $k_1 \geq k_2$.

Here is the expression for the principal's expected payoff as a function of q.

Lemma 5. Let $A, C \sim Binom(1-q, N)$ and $B \sim Binom(1/2, N)$, mutually independent. The principal's expected payoff after releasing a noisy dataset $\mathcal{D}(q)$ is

$$-h(1-q)^{N} + (1-h) \cdot \left[\sum_{k=0}^{N} \mathbb{P}(A=k) \cdot \left(\mathbb{P}(Bk) + \frac{1}{2} \mathbb{P}(C=k)) \right) \right]$$

Proof. With probability h, the agent is a hacker. By Lemma 4, the hacker recommends a policy \hat{a} with $\tilde{d}^{\hat{a}} = \mathbf{1}$, which has $(1 - q)^N$ chance of being accepted by the principal due to $d^{\hat{a}} = \mathbf{1}$.

With probability 1 - h, the agent is a maven. For the maven, $\sum_n \tilde{d}_n^{a^*} \sim \text{Binom}(1-q, N)$ and $\sum_n \tilde{d}_n^{a^r} \sim \text{Binom}(1/2, N)$ are independent. Whenever $\sum_n \tilde{d}_n^{a^*} > \sum_n \tilde{d}_n^{a^r}$, and with 50% probability when $\sum_n \tilde{d}_n^{a^*} > \sum_n \tilde{d}_n^{a^r}$, the maven recommend a^* by Lemma 4, which will be implemented by the principal.

When mayon recommends a^r , the principal only implements it (and gets utility -1) if $d^{a^r} = \mathbf{1}$. The probability of $d^{a^r} = \mathbf{1}$ is 2^{-N} , and the probability of a^r being recommended given $d^{a^r} = \mathbf{1}$ and $\sum_n \tilde{d}_n^{a^*} = k$ is $\mathbb{P}(C > k) + \frac{1}{2}\mathbb{P}(C = k)$, interpreting C as the number of coordinates that did not switch from d^{a^r} to \tilde{d}^{a^r} .

Now, with the formula for the principal's expected payoff in place, we can evaluate the derivative at q = 0 to prove Proposition 6.

Proof. We apply the product rule. First consider $\frac{d}{dq}\mathbb{P}(A=k)|_{q=0}$.

We have $\mathbb{P}(A = k) = (1 - q)^k q^{N-k} {N \choose k}$. If k < N - 1, then every term contains at least q^2 and its derivative evaluated at 0 is 0. For k = N, we get $(1 - q)^N$ whose derivative in q is $-N(1 - q)^{N-1}$, which is -N evaluated at 0. For k = N - 1, we get $(1 - q)^{N-1}q \cdot N$, whose derivative evaluated at 0 is N.

We now evaluate, for k = N - 1, N:

$$\left(\mathbb{P}(B < k) + \frac{1}{2}\mathbb{P}(B = k) - 2^{-N}(\mathbb{P}(C > k) + \frac{1}{2}\mathbb{P}(C = k))\right)|_{q=0}$$

When k = N and q = 0, $\mathbb{P}(B < N) = 1 - 2^{-N}$, $\mathbb{P}(B = N) = 2^{-N}$, $\mathbb{P}(C > N) = 0$, $\mathbb{P}(C = N) = 1$. So we collect the term $-N((1 - 2^{-N}) + \frac{1}{2} \cdot 2^{-N} - 2^{-N} \cdot \frac{1}{2}) = -N(1 - 2^{-N})$. When k = N - 1 and q = 0, $\mathbb{P}(B < N - 1) = 1 - 2^{-N} - N2^{-N}$, $\mathbb{P}(B = N - 1) = N2^{-N}$,

When k = N - 1 and q = 0, $\mathbb{P}(B < N - 1) = 1 - 2^{-\tilde{N}} - N2^{-N}$, $\mathbb{P}(B = N - 1) = N2^{-N}$, $\mathbb{P}(C > N - 1) = 1$, $\mathbb{P}(C = N) = 0$. So we collect

$$N(1 - 2^{-N} - N2^{-N} + \frac{1}{2}N2^{-N} - 2^{-N}) = N(1 - 2^{-N}[2 + \frac{N}{2}]).$$

Next, we consider terms of the form

$$\mathbb{P}(A=k)|_{q=0} \cdot \frac{d}{dq} (\mathbb{P}(B < k) + \frac{1}{2}\mathbb{P}(B=k) - 2^{-N}(\mathbb{P}(C > k) + \frac{1}{2}\mathbb{P}(C=k)))|_{q=0}.$$

Note that $\mathbb{P}(A = k)|_{q=0} = 0$ for all k < N. The derivative of $\mathbb{P}(C > k)$ is $\frac{d}{dq}(1 - \mathbb{P}[C \le k]) = -N\mathbb{P}[\operatorname{Bin}(N-1, 1-q) = k]$. Evaluated at q = 0, this is 0 except when k = N-1, but in that case we have $\mathbb{P}(A = N - 1) = 0$ when q = 0.

The derivative of $\mathbb{P}(C = k)$ evaluated at 0 is -N for k = N, N for k = N-1, 0 otherwise. But $\mathbb{P}(A = N - 1) = 0$ if q = 0, so we collect $1 \cdot (-2^{-N})\frac{1}{2}(-N)$.

Collecting the terms we have obtained, and adding up, we have that:

$$-N(1-2^{-N}) + N(1-2^{-N}[2+\frac{N}{2}]) + (-2^{-N})\frac{1}{2}(-N)$$
$$= N\left[-1+2^{-N}+1-2^{-N}[2+\frac{N}{2}] + \frac{2^{-N}}{2}\right]$$
$$= N\left[2^{-N}-2^{-N+1}-(N-1)2^{-N-1}\right] = -N(N+1)2^{-(N+1)}.$$

Overall, then, using the formula for the principal's payoff from Lemma 5, the derivative of payoffs evaluated at q = 0 is

$$hN - (1-h)N(N+1)2^{-(N+1)},$$

the sign of which equals the sign of $h/(1-h) - (N+1)2^{-(N+1)}$.

7.10 Proof of Proposition 7

Proof. Write $U_K(q)$ for the principal's expected utility from noise level q with K covariates, N observations, and h fraction of hackers. Write U(q) for the principal's expected utility in the model with the same parameters from Section 5.2, but a continuum of covariates A = [0, 1]. From Proposition 6, U'(0) > 0, therefore there exists some q' > 0 so that U(q') > U(0).

We argue that $U_K(q') > U(q')$ for every finite $K \ge 2$. Note that a maven has the same probability of proposing the true cause when A = [0, 1] and when K is any finite number. This is because the maven's inference problem is restricted to only X^{a^*} and X^{a^r} and the presence of the other covariates does not matter. For the hacker's problem, note that the optimal behavior of the hacker is to propose the *a* that maximizes the number of observations where \hat{X}^a matches the outcome variable Y in the noisy dataset. For a hacker who has no private information about a^* , such a covariate has the highest probability of being the true cause and the highest probability of passing the test. The principal's utility conditional on the hacker passing the test when A = [0, 1] is -1, but this conditional utility is strictly larger than -1 when K is finite as the hacker has a positive probability of choosing the true cause. Also, the probability of the hacker passing the test with proposal *a* only depends on the number of observations where \hat{X}^a matches Y, and the probability is an increasing function of the number of matches. When A = [0, 1], the hacker can always find a covariate that matches Y in all N observations in the noisy dataset, but the hacker is sometimes unable to do so with a finite K. So overall, we must have $U_K(q') > U(q') > U(0)$.

do so with a finite K. So overall, we must have $U_K(q') > U(q') > U(0)$. Finally, we show that $U_K(0) - U(0) = h \left[2 \frac{(1-[1-(1/2)^N]K}{(1/2)^N K} - 1 \right] + h$, an expression that converges to 0 as $K \to \infty$. Clearly, if noise level is 0 and A = [0, 1], then the principal's expected utility when facing the hacker is -1. For the case of a finite A, note X^{a^*} is perfectly correlated with Y. Each of the remaining K - 1 covariates has probability $(1/2)^N$ of being perfectly correlated with Y, so the number of perfectly correlated variables is 1 + B, with $B \sim \text{Binom}((1/2)^N, K - 1)$.

The hacker will recommend a perfectly correlated action at random, so the recommendation is correct and yields of payoff of 1 with probability 1/(1 + b), and incorrect with probability b/(1 + b), for each realization b of B. Hence the expected payoff from facing a hacker is $\mathbb{E}(\frac{1-B}{1+B})$. Using the calculation of $\mathbb{E}(1/(1 + B))$ in Chao and Strawderman (1972),

$$\mathbb{E}(\frac{1-B}{1+B}) = 2\mathbb{E}(\frac{1}{1+B}) - 1 = \frac{2(1-(1-p)^K)}{pK} - 1,$$

where $p = (1/2)^{N}$.

Combining the fact that $\lim_{K\to\infty} (U_K(0) - U(0)) = 0$ with $U_K(q') > U(q') > U(0)$, there exists some <u>K</u> so that $U_K(q') > U(q') > U_K(0)$ for every $K \ge \underline{K}$.

7.11 Proof of Proposition 8

Proof. First, there exists some $\bar{q}_1 > 0$ so that for any noise level $0 \leq q \leq \bar{q}_1$, the hacker finds it optimal to report a covariate a that satisfies $X_n^a = Y_n$ for every observation n in the data. Such a covariate has probability 0 of being correct but the highest probability of being implemented out of all covariates $a \in [0, 1]$. If the hacker instead reports \emptyset , the expected payoff is $1 - \beta$. When q = 0, the expected payoff from reporting a is $1 - w > 1 - \beta$ since $w < \beta$. The chance of such a covariate passing the policymaker's test is continuous in noise level, so there is some $\bar{q}_1 > 0$ so that for every noise level $0 \le q \le \bar{q}_1$, the hacker's optimal behavior involves reporting a covariate that perfectly matches the outcome in the noisy data.

This means for $0 \le q \le \bar{q}_1$, the principal's expected payoff with dissemination noise q when facing a hacker is $-V_{hacker}(q) = -(1-q)^N$, with $-V'_{hacker}(q) = N(1-q)^{N-1}$.

For any $0 \leq q \leq 1/2$, after the maven observes the two covariates $a_1, a_2 \in [0, 1]$ (one of them being a^* and the other being a^r , and there is some β probability that a^* is the true cause), it is optimal to either report the covariate $a \in \{a_1, a_2\}$ that satisfies $X_n^a = Y_n$ for a larger number of observations n, or to report \emptyset . To see that it is suboptimal to report any other covariate, note the maven knows that the correct report is either a_1, a_2 , or \emptyset , and assigns some posterior belief to each. At least one of the three option must have a posterior belief that is at least 1/3, therefore the best option out of a_1, a_2 , or \emptyset must give an expected payoff of at least $\frac{1}{3}w$. On the other hand, reporting a covariate $a \in [0, 1] \setminus \{a_1, a_2\}$ gives at most an expected payoff of 1 - w. We have $\frac{1}{3}w > 1 - w$ by the hypothesis $w > \frac{3}{4}$.

We show that there is some $\bar{q}_2 > 0$ so that for any noise level $0 \le q \le \bar{q}_2$, if in the noisy dataset we have (i) $X_n^{a_1} = Y_n$ for all n, $X_n^{a_2} = 1 - Y_n$ for all n, or (ii) $X_n^{a_1} = Y_n$ for all n, $X_n^{a_2} = 1 - Y_n$ for all except one n; or (iii) $X_n^{a_1} = Y_n$ for all except one n, $X_n^{a_2} = 1 - Y_n$ for all except one n, $X_n^{a_2} = 1 - Y_n$ for all except one n, $X_n^{a_2} = 1 - Y_n$ for all except one n, $X_n^{a_2} = 1 - Y_n$ for all n, then the maven reports a_1 . It suffices to show that for small enough q, in all three cases the posterior probability of a_1 being the true cause exceeds 1/2 (so that the expected utility from reporting a_1 exceeds that of reporting \emptyset). In case (i), this posterior probability is

$$\frac{0.5\beta(1-q)^{2N}}{0.5\beta(1-q)^{2N}+0.5\beta q^{2N}+(1-\beta)(1-q)^N q^N},$$

which converges to 1 as $q \to 0$. In case (ii), this posterior probability is

$$\frac{0.5\beta(1-q)^{2N-1}q}{0.5\beta(1-q)^{2N-1}q+0.5\beta q^{2N-1}(1-q)+(1-\beta)q^{N+1}(1-q)^{N-1}}$$

Factoring out q from the numerator and the denominator, this converges to 1 as $q \to 0$. In case (iii), this posterior probability is

$$\frac{0.5\beta(1-q)^{2N-1}q}{0.5\beta(1-q)^{2N-1}q+0.5\beta q^{2N-1}(1-q)+(1-\beta)q^{N-1}(1-q)^{N+1}}.$$

Factoring out q from the numerator and the denominator, this converges to 1 as $q \to 0$.

The principal's expected payoff from facing the maven is the probability that a true cause exists in the data and the maven reports a^* . This is because the maven either reports \emptyset (so the principal gets 0), or reports a covariate that is either the true cause or gets rejected by the policymaker. When q = 0, the principal's expected payoff is β . A lower bound on the principal's payoff for $0 \le q \le \bar{q}_2$ is $L(q) := \beta \cdot \mathbb{P}[\text{noise level } q \text{ flips } 0 \text{ or } 1 \text{ entries in } X_n^{a^*}, X_n^{a^r}, 1 \le$ $n \le N]$. If a^* is the true cause and the noise flips no more than 1 entry in $X_n^{a^*}, X_n^{a^r}$, then the maven sees one of cases (i), (ii), or (iii) in the noisy data, and by the argument before the maven will report a^* if $q \le \bar{q}_2$. Note this lower bound is equal to the principal's expected payoff when q = 0. We have

$$L(q) = \beta \cdot (1-q)^{2N} + 2N \cdot (1-q)^{2N-1} \cdot q.$$

The derivative is:

$$L'(q) = \beta \cdot \left[-2N(1-q)^{2N-1} + 2N \cdot (1-q)^{2N-1} - 2N \cdot (2N-1) \cdot (1-q)^{2N-2} \cdot q\right]$$

so L'(0) = 0. We have that $L(q) - V_{hacker}(q)$ is a lower bound on the principal's expected payoff with dissemination noise q for all $0 \le q \le \min(\bar{q}_1, \bar{q}_2)$, and the bound is equal to the expected payoff when q = 0. We have $L'(0) - V'_{hacker}(0) > 0$, therefore there exists some $0 < \bar{q} < \min(\bar{q}_1, \bar{q}_2)$ so that the lower bound on payoff $L(q) - V_{hacker}(q)$ is strictly increasing up to \bar{q} . This shows any noise level $0 < q < \bar{q}$ is strictly better than zero noise for the principal.